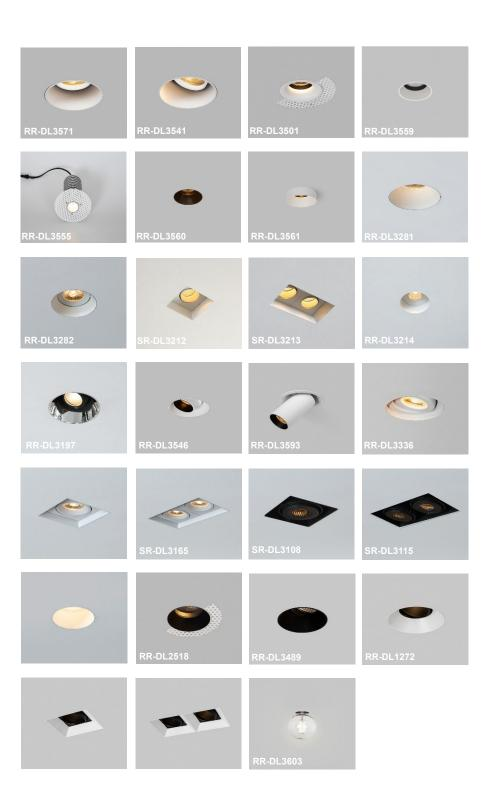
VER. 01



TRIMLESS

TRIMLESS LED recessed fixture is ideal for retrofit and new construction residential and commercial application. Our efficient, shape, style with architectural-grade structure, making these products are perfect solution for variety of architectural projects.



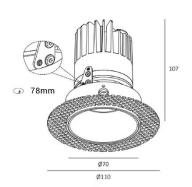


TRIMLESS/SPOT LIGHT/FIXED/ANTI-GLARE

Model: RR-DL3571







Feature:

- Ceiling Recessed, Trimless kit type
- Stylish Arc appearance
- Anti-glare design

Technical data:

Light source Citizen COB or others
 LED Power (max) 12.6W (350mA, 36V)
 System Power (ref.) 15W (ref. only depends on the ECG)

Lumen flux (typ.)1000lm

Colour temperature 2700K, 3000K, 4000K

Colour rendering index Ra≥90
 MacAdam Step 3
 Beam Angle 24D, 36D
 Tiltable No

Ilitable No
 Ingress protection IP44
 Operation temperature 0-40C
 Protection Class III

■ LED Lifetime 50,000h L70B10

Finishing White RAL9003/Black RAL9005

Construction Aluminum

Installation
 Trimless , Ceiling Recessed

Dimension 70mm(OD)x107mm(H)/Cutout 78mm

■ LED Driver Remote

Electronic control gear

NON-DIM/Dimmable P MP series
1-10V/0-10V/DALI SC series

Other brand is available upon request

^{**}The specification is subject to change without note.**

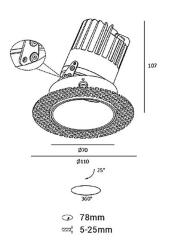


TRIMLESS/SPOT LIGHT/TILTABLE/ANTI-GLARE

Model: RR-DL3541







Feature:

- Ceiling Recessed, Trimless kit type
- Stylish Arc appearance
- Anti-glare design with 25degree tiltable

Technical data:

Light source Citizen COB or others
 LED Power (max) 12.6W (350mA, 36V)
 System Power (ref.) 15W (ref. only depends on the ECG)

Lumen flux (typ.)1000lm

Colour temperature 2700K, 3000K, 4000K

Colour rendering index Ra≥90
 MacAdam Step 3
 Beam Angle 24D, 36D
 Tiltable Yes
 Ingress protection IP44

Ingress protection IP44
 Operation temperature 0-40C
 Protection Class III

■ LED Lifetime 50,000h L70B10

Finishing
 White RAL9003/Black RAL9005

Construction Aluminum

Installation Trimless , Ceiling RecessedDimension 70mm(OD)x107mm(H)

■ LED Driver Remote

Electronic control gear

NON-DIM/Dimmable P MP series
1-10V/0-10V/DALI SC series

Other brand is available upon request

^{**}The specification is subject to change without note.**

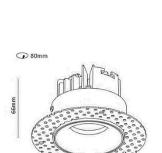


TRIMLESS/SPOT LIGHT/FIXED/ANTI-GLARE

Model: RR-DL3501







Feature:

- Ceiling Recessed, Trimless kit type
- Stylish Arc appearance
- Anti-glare design

Technical data:

Light source Citizen COB or others
 LED Power (max) 9W (250mA, 36V)
 System Power (ref.) 11W (ref. only depends on the ECG)

■ Lumen flux (typ.) 850lm

Colour temperature 2700K, 3000K, 4000K

Colour rendering index Ra≥90
 MacAdam Step 3
 Beam Angle 24D, 36D
 Tiltable No

Tiltable No
 Ingress protection IP44
 Operation temperature 0-40C
 Protection Class III

■ LED Lifetime 50,000h L70B10

Finishing
 White RAL9003/Black RAL9005

Construction Aluminum

Installation
 Trimless, Ceiling Recessed

Dimension 66mm(OD)x66mm(H)/Cutout 80mm

LED Driver Remote

Electronic control gear

Other brand is available upon request

^{**}The specification is subject to change without note.**



TRIMLESS/SPOT LIGHT/FIXED/ANTI-GLARE/30mm

Model: RR-DL3559



Feature:

- Ceiling Recessed
- Trimless deep type
- Extra low UGR design

Technical data:

•	Light source	Citizen COB or others
•	LED Power (max)	6.5W (180mA, 36V)
•	System Power (ref.)	8W (ref. only depends on the ECG)

Lumen flux (typ.)600lm

Colour temperature 2700K, 3000K, 4000K

Colour rendering index Ra≥90MacAdam Step 3

Beam Angle
 20D, 30D, 40D Lens type

Tiltable No
 Ingress protection IP21
 Operation temperature 0-40C
 Protection Class III

■ LED Lifetime 50,000h L70B10

■ Finishing White RAL9003/Black RAL9005

Construction Aluminum

Installation Trimless, Ceiling RecessedDimension 30mm(OD)x90mm(H)

LED Driver Remote

Electronic control gear

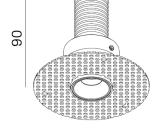
NON-DIM/Dimmable MP series
1-10V/0-10V/DALI SC series

Other brand is available upon request

wide 39°

*Use IDP multi-power LED Driver can trim down the output power according to actual application.

medium 32°



Ø30

Ø90

Light Distribution For 3000K

	A	
h(m)	E(lx)	ø(m)
1	2149	ø0.31
2	537.2	ø0.63
3	238.8	ø0.95
4	134.3	ø1.26

spot 18°

h(m)	E(lx)	ø(m
1	633.2	ø0.58
2	158.3	ø1.16
3	70.36	ø1.74
4	39.58	ø2.32
5	25.33	ø2.90


h(m)	E(lx)	ø(m)
1	442.2	ø0.71
2	110.6	ø1.43
3	49.14	ø2.15
4	27.64	ø2.87
5	17.69	ø3.58

^{**}The specification is subject to change without note.**



TRIMLESS/SPOT LIGHT/FIXED/ANTI-GLARE/30mm/UP to 20W

Model: RR-DL3555





Feature:

- Ceiling Recessed with flood beam
- Trimless deep type
- 30m light aperture up to 18W LED power

Technical data:

•	Light source	Citizen COB or others
•	LED Power (max)	18W (500mA, 36V)
•	System Power (ref.)	21W (ref. only depends on the ECG)

Lumen flux (typ.) 1500lm

Colour temperature 2700K, 3000K, 4000K

Colour rendering index Ra≥90MacAdam Step 3

Beam Angle 60D Lens type

Tiltable No
 Ingress protection IP21
 Operation temperature 0-40C
 Protection Class III

LED Lifetime 50,000h L70B10

Finishing
 White RAL9003/Black RAL9005

Construction Aluminum

Installation
 Trimless, Ceiling Recessed

Dimension Refer to drawing

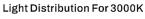
LED Driver
 Remote, to be fitted in self -

maintainable area

Electronic control gear

Other brand is available upon request

*Use IDP multi-power LED Driver can trim down the output power according to actual application.



wide 55.3°

h(m)	E(Ix)	ø(m)
1	1475	ø1.04
2	368.7	ø2.10
3	163.9	ø3.14
4	92.17	ø4.19
5	58.99	ø5.24



→ Cutout: 60mm✓ 5-25mm

^{**}The specification is subject to change without note.**

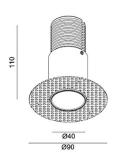


TRIMLESS/SPOT LIGHT/FIXED/DEEP RECESSED/2 LEVELS

Model: RR-DL3560







→ 50mm✓ 5-25mm

Feature:

- Deep ceiling Recessed
- Trimless with 2 levels selection
- Low glare

Technical data:

Light source Luminus COB or others
 LED Power (max) 9W (500mA, 18V)
 System Power (ref.) 11W (ref. only depends on the ECG)

■ Lumen flux (typ.) 750lm

Colour temperature 2700K, 3000K, 4000K

Colour rendering index Ra≥90MacAdam Step 3

Beam Angle 12D, 24D, 36D Lens typeTiltable No (Two levels selection)

Ingress protection IP21
 Operation temperature 0-40C
 Protection Class III

LED Lifetime 50,000h L70B10

Finishing
 White RAL9003/Black RAL9005

Construction Aluminum

Installation
 Trimless, Ceiling Recessed

Dimension Refer to drawing

LED Driver
 Remote, to be fitted in self -

maintainable area

Electronic control gear

Other brand is available upon request

*Use IDP multi-power LED Driver can trim down the output power according to actual application.

LIGHT DISTRIBUTION for 3000K wide 36.2°

	A	
h(m)	E(lx)	Ø(m)
1	2020	Ø0.65
2	530	Ø1.30
3	235.5	Ø1.95
4	132.5	Ø2.60
5	84.8	Ø3.25

^{**}The specification is subject to change without note.**



TRIMLESS/SPOT LIGHT/FIXED/DEEP RECESSED/3 LEVELS

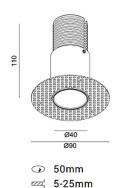
Model: RR-DL3561











- Deep ceiling Recessed
- Trimless with 3 levels selection
- Low glare

Technical data:

Light source Luminus COB or others
 LED Power (max) 9W (500mA, 18V)
 System Power (ref.) 11W (ref. only depends on the ECG)

■ Lumen flux (typ.) 750lm

Colour temperature 2700K, 3000K, 4000K

Colour rendering index Ra≥90MacAdam Step 3

Beam Angle 12D, 24D, 36D Lens type
 Tiltable No (3 levels high selection)

Ingress protection IP21
 Operation temperature 0-40C
 Protection Class III

LED Lifetime 50,000h L70B10

Finishing
 White RAL9003/Black RAL9005

Construction Aluminum

Installation
 Trimless, Ceiling Recessed

Dimension Refer to drawing

LED Driver
 Remote, to be fitted in self -

maintainable area

Electronic control gear

Other brand is available upon request

*Use IDP multi-power LED Driver can trim down the output power according to actual application.

LIGHT DISTRIBUTION for 3000K wide 36.2°

	A	
h(m)	E(lx)	Ø(m)
1	2020	Ø0.65
2	530	Ø1.30
3	235.5	Ø1.95
4	132.5	Ø2.60
5	84.8	Ø3.25

Feature:

^{**}The specification is subject to change without note.**

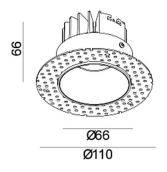


TRIMLESS/SPOT LIGHT/FIXED/RECESSED

Model: RR-DL3281







Cutout:80mm

Feature:

- Deep ceiling Recessed
- Trimless design
- Low glare

Technical data:

Light source CREE COB or others
 LED Power (max) 9W (250mA, 36V)
 System Power (ref.) 11W (ref. only depends on the ECG)

■ Lumen flux (typ.) 650lm

Colour temperature 2700K, 3000K, 4000K

Colour rendering index Ra≥90MacAdam Step 3

Beam Angle 24D, 36D, 60D Lens type

Tiltable No
 Ingress protection IP21
 Operation temperature 0-40C
 Protection Class III

■ LED Lifetime 50,000h L70B10

Finishing
 White RAL9003/Black RAL9005

Construction Aluminum

Installation
 Trimless, Ceiling Recessed

Dimension 66mm(OD)x66mm(H)/Cutout 80mm

LED Driver Remote

Electronic control gear

Other brand is available upon request

*Use IDP multi-power LED Driver can trim down the output power according to actual application.

LIGHT DISTRIBUTION for 3000K medium 36°

h(m)	E(Ix)	Ø(m)
1	1218	Ø0.65
2	304.6	Ø1.30
3	135.4	Ø1.95
4	76.15	Ø2.60
5	48.74	Ø3.25

Photomatric 3000K 36D Ra.90

^{**}The specification is subject to change without note.**

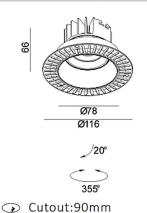


TRIMLESS/SPOT LIGHT/TILTABLE/RECESSED

Model: RR-DL3282







Feature:

- Deep ceiling Recessed
- Trimless design
- Low glare

Technical data:

Light source CREE COB or others
 LED Power (max) 9W (250mA, 36V)
 System Power (ref.) 11W (ref. only depends on the ECG)

■ Lumen flux (typ.) 650lm

Colour temperature 2700K, 3000K, 4000K

Colour rendering index Ra≥90MacAdam Step 3

Beam Angle 24D, 36D, 60D Lens type

Tiltable Yes
 Ingress protection IP21
 Operation temperature 0-40C
 Protection Class III

LED Lifetime 50,000h L70B10

Finishing
 White RAL9003/Black RAL9005

Construction Aluminum

Installation
 Trimless, Ceiling Recessed

Dimension78mm(OD)x66mm(H)/Cutout 90mm

■ LED Driver Remote

Electronic control gear

NON-DIM/Dimmable MP series
1-10V/0-10V/DALI SC series

Other brand is available upon request

*Use IDP multi-power LED Driver can trim down the output power according to actual application.

LIGHT DISTRIBUTION for 3000K

medium 36		
h(m)	E(Ix)	Ø(m)
1	1218	Ø0.65
2	304.6	Ø1.30
3	135.4	Ø1.95
4	76.15	Ø2.60
5	48.74	Ø3.25

Photomatric 3000K 36D Ra.90

^{**}The specification is subject to change without note.**



TRIMLESS/SPOT LIGHT/TILTABLE/RECESSED/SQUARE

Model: SR-DL3212



Feature:

- Deep SQUARE ceiling Recessed
- Trimless design
- EXTRA Low glare

Technical data:

Light source CREE COB or others
 LED Power (max) 7.2W (200mA, 36V)
 System Power (ref.) 9W (ref. only depends on the ECG)

■ Lumen flux (typ.) 550lm

Colour temperature 2700K, 3000K, 4000K

Colour rendering index Ra≥90MacAdam Step 3

Beam Angle
 12D, 24D, 36D Reflector type

Tiltable Yes
 Ingress protection IP21
 Operation temperature 0-40C
 Protection Class III

■ LED Lifetime 50,000h L70B10

■ Finishing White RAL9003/Black RAL9005

Construction Aluminum

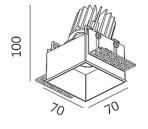
Installation Trimless, Ceiling RecessedDimension 70x70mm/Cutout 74x74mm

LED Driver Remote

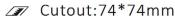
Electronic control gear

NON-DIM/Dimmable MP series
1-10V/0-10V/DALI SC series

Other brand is available upon request







^{**}The specification is subject to change without note.**



TRIMLESS/SPOT LIGHT/TILTABLE/RECESSED/SQUARE TWIN HEADS

Model: SR-DL3213



Feature:

- Deep SQUARE ceiling Recessed
- Trimless design
- EXTRA Low glare

Technical data:

•	Light source	CREE COB or others
•	LED Power (max)	2x7.2W (200mA, 36V)
•	System Power (ref.)	2x9W (ref. only depends on the ECG)

■ Lumen flux (typ.) 2x550lm

Colour temperature 2700K, 3000K, 4000K

Colour rendering index Ra≥90MacAdam Step 3

Beam Angle
 12D, 24D, 36D Reflector type

Tiltable Yes
 Ingress protection IP21
 Operation temperature 0-40C
 Protection Class III

■ LED Lifetime 50,000h L70B10

■ Finishing White RAL9003/Black RAL9005

Construction Aluminum

Installation Trimless, Ceiling RecessedDimension 134x70mm/Cutout 137x73mm

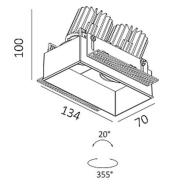
LED Driver Remote

Electronic control gear

NON-DIM/Dimmable MP series
1-10V/0-10V/DALI SC series

Other brand is available upon request

*Use IDP multi-power LED Driver can trim down the output power according to actual application.



✓ Cutout:137*73mm

^{**}The specification is subject to change without note.**



TRIMLESS/SPOT LIGHT/FIXED/RECESSED/ROUND

Model: RR-DL3214



Feature:

- Deep ceiling Recessed
- Trimless design
- EXTRA Low glare

Technical data:

•	Light source	CREE COB or others
•	LED Power (max)	7.2W (200mA, 36V)
•	System Power (ref.)	9W (ref. only depends on the ECG)
_		==01

Lumen flux (typ.)550lm

Colour temperature 2700K, 3000K, 4000K

Colour rendering index Ra≥90MacAdam Step 3

Beam Angle 12D, 24D, 36D Reflector type

Tiltable No
 Ingress protection IP21
 Operation temperature 0-40C
 Protection Class III

■ LED Lifetime 50,000h L70B10

■ Finishing White RAL9003/Black RAL9005

Construction Aluminum

Installation
 Trimless, Ceiling Recessed

Dimension 70mm(OD)x82mm(H)/Cutout 73mm

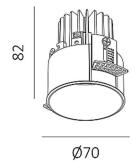
LED Driver Remote

Electronic control gear

NON-DIM/Dimmable INP MP series
1-10V/0-10V/DALI INP SC series

Other brand is available upon request

*Use IDP multi-power LED Driver can trim down the output power according to actual application.



Cutout:73mm

^{**}The specification is subject to change without note.**

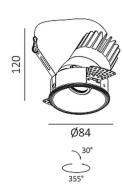


TRIMLESS/SPOT LIGHT/TILTABLE/RECESSED/DOUBLE REFECTOR

Model: RR-DL3197







Cutout:85mm

Feature:

- Deep ceiling Recessed
- Trimless design with double reflector
- EXTRA Low glare

Technical data:

Light source CREE COB or others
 LED Power (max) 12.6W (350mA, 36V)
 System Power (ref.) 15W (ref. only depends on the ECG)

■ Lumen flux (typ.) 800lm

Colour temperature 2700K, 3000K, 4000K

Colour rendering index Ra≥90MacAdam Step 3

Beam Angle 15D, 24D, 36D Reflector type

Tiltable Yes
 Ingress protection IP21
 Operation temperature 0-40C
 Protection Class III

LED Lifetime 50,000h L70B10

Finishing
 White RAL9003/Black RAL9005

Baffle Finishing White/Black/Chrome

Construction Aluminum

Installation
 Trimless, Ceiling Recessed

■ Dimension 84mm(OD)x120mm(H)/Cutout 85mm

■ LED Driver Remote

Electronic control gear

NON-DIM/Dimmable INP MP series
1-10V/0-10V/DALI INP SC series

Other brand is available upon request

*Use IDP multi-power LED Driver can trim down the output power according to actual application.

LIGHT DISTRIBUTION for 2700		
wide 33°	A	
h(m)	F(IV)	Ø(m)

h(m)	E(Ix)	Ø(m)	
1	2665	Ø0.60	
2	666.2	Ø1.20	
3	296.1	Ø1.80	
4	166.6	Ø2.40	
5	106.6	Ø3.00	

Photomatric 2700K 36D Ra.90

^{**}The specification is subject to change without note.**



TRIMLESS/SPOT LIGHT/TILTABLE/RECESSED/SNOOT

Model: RR-DL3546



Feature:

- Deep ceiling Recessed
- Trimless design with SNOOT
- EXTRA Low glare

Technical data:

Light source COB or others
 LED Power (max) 9W (250mA, 36V)
 System Power (ref.) 11W (ref. only depends on the ECG)

Lumen flux (typ.)800lm

Colour temperature 2700K, 3000K, 4000K

Colour rendering index Ra≥90MacAdam Step 3

Beam Angle 15D, 24D, 36D Reflector type

Tiltable Yes
 Ingress protection IP21
 Operation temperature 0-40C
 Protection Class III

■ LED Lifetime 50,000h L70B10

Finishing
 White RAL9003/Black RAL9005

Baffle Finishing BlackConstruction Aluminum

Installation Trimless, Ceiling Recessed

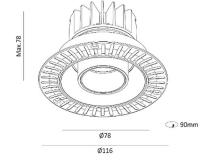
Dimension 78mm(OD)x78mm(H)/Cutout 90mm

■ LED Driver Remote

Electronic control gear

NON-DIM/Dimmable INP MP series
1-10V/0-10V/DALI INP SC series

Other brand is available upon request





^{**}The specification is subject to change without note.**



TRIMLESS/SPOT LIGHT/TILTABLE

Model: RR-DL3593



Feature:

- Compact size with trimless design
- Semi Recessed with adjustable spot light
- Low UGR

Technical data:

Light source
 LED Power (max)
 System Power (ref.)
 COB or others
 7.2W (200mA, 36V)
 9W (ref. only depends on the ECG)

Lumen flux (typ.)700lm

Colour temperature 2700K, 3000K, 4000K

Colour rendering index Ra≥90MacAdam Step 3

Beam Angle 15D, 24D, 36D PMMA Lens

Tiltable Yes
 Ingress protection IP21
 Operation temperature 0-40C
 Protection Class III

LED Life time 50,000h L70B10
 Finishing White/Black
 Baffle finishing Black
 Construction Aluminum

Installation Ceiling Recessed, spring type

Dimension Refer to drawing

■ LED Driver Remote

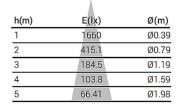
Electronic control gear

NON-DIM/Dimmable INP MP series
1-10V/0-10V/DALI INP SC series

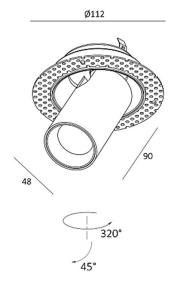
Other brand is available upon request

*Use IDP multi-power LED Driver can trim down the output power according to actual application.

LIGHT DISTRIBUTION for 3000K medium 23°



^{**}The specification is subject to change without note.**



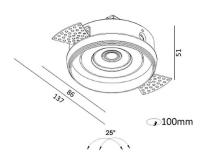


TRIMLESS/SPOT LIGHT/TILTABLE/RECESSED

Model: RR-DL3336







Feature:

- Compact design with 51mm Height
- Trimless design
- Gimble tilt 25 degree

Technical data:

Light source CREE COB or others
 LED Power (max) 7.2W (200mA, 36V)
 System Power (ref.) 9W (ref. only depends on the ECG)

■ Lumen flux (typ.) 600lm

Colour temperature 2700K, 3000K, 4000K

Colour rendering index Ra≥90MacAdam Step 3

Beam Angle 24D, 36D, 45D Lens type

Tiltable Yes
 Ingress protection IP21
 Operation temperature 0-40C
 Protection Class III

■ LED Lifetime 50,000h L70B10

Finishing
 White RAL9003/Black RAL9005

Construction Aluminum

Installation
 Trimless, Ceiling Recessed

Dimension 86mm(OD)x51mm(H)/Cutout 100mm

LED Driver Remote

Electronic control gear

Other brand is available upon request

*Use IDP multi-power LED Driver can trim down the output power according to actual application.

Light Distribution For 2700K

wide 46°

h(m)	E(lx)	ø(m)
1	971.4	ø0.85
2	242.8	ø1.70
3	107.9	ø2.55
4	60.71	ø3.40
5	38.85	ø4.25

^{**}The specification is subject to change without note.**

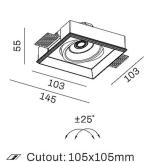


TRIMLESS/SPOT LIGHT/GIMBLE/RECESSED/SQUARE

Model: SR-DL3163







Feature:

- Step in square trimless spot light
- Low UGR
- Gimble tilt 25 degree

Technical data:

•	Light source	COB or others
•	LED Power (max)	7.2W (200mA, 36V)
•	System Power (ref.)	9W (ref. only depends on the ECG)

■ Lumen flux (typ.) 600lm

Colour temperature 2700K, 3000K, 4000K

Colour rendering index Ra≥90MacAdam Step 3

Beam Angle
 24D,36D, 45D PMMA Lens

Tiltable Yes
 Ingress protection IP21
 Operation temperature 0-40C
 Protection Class III

LED Lifetime 50,000h L70B10

Finishing
 White RAL9003/Black RAL9005

Construction Aluminum

Installation
 Trimless, Ceiling Recessed

Dimension 103x103mm/Cutout 105x105mm

LED Driver Remote

Electronic control gear

NON-DIM/Dimmable MP series
1-10V/0-10V/DALI SC series

Other brand is available upon request

*Use IDP multi-power LED Driver can trim down the output power according to actual application.

$Light\, Distribution\, For\, 3000K$

medium 3	6°
----------	----

wide 44°

h(m)	E(lx)	ø(m)	h(m)	E(Ix)	ø(m)
1	955.6	ø0.81	1	738.7	ø0.83
2	238.9	ø1.62	2	184.7	ø1.67
3	106.2	ø2.43	3	82.08	ø2.51
4	59.73	ø3.24	4	46.17	ø3.34
5	38.23	ø4.06	5	29.55	ø4.17

^{**}The specification is subject to change without note.**



TRIMLESS/SPOT LIGHT/GIMBLE/RECESSED/SQUARE TWIN HEADS

Model: SR-DL3165



Feature:

- Step in square trimless spot light
- Low UGR
- Gimble tilt 25 degree

Technical data:

Light source
 LED Power (max)
 System Power (ref.)
 Lumen flux (typ.)
 COB or others
 2x7.2W (200mA, 36V)
 2x9W (ref. only depends on the ECG)
 2x600lm

= Calcumbaran aratuma 2700K 3

Colour temperature 2700K, 3000K, 4000K

Colour rendering index Ra≥90MacAdam Step 3

Beam Angle 24D,36D, 45D PMMA Lens

Tiltable Yes
 Ingress protection IP21
 Operation temperature 0-40C
 Protection Class III

LED Lifetime 50,000h L70B10

■ Finishing White RAL9003/Black RAL9005

Construction Aluminum

Installation Trimless, Ceiling Recessed

■ Dimension 188x103mm/Cutout 190x105mm

LED Driver Remote

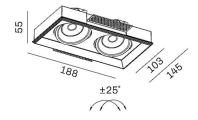
Electronic control gear

NON-DIM/Dimmable INP MP series
1-10V/0-10V/DALI INP SC series

ø4.19

Other brand is available upon request

*Use IDP multi-power LED Driver can trim down the output power according to actual application.



Light Distribution For 2700K wide 45°

 h(m)
 E(lx)
 ø(m)

 1
 1749
 ø0.83

 2
 437.4
 ø1.67

 3
 194.4
 ø2.51

 4
 109.3
 ø3.35

^{**}The specification is subject to change without note.**

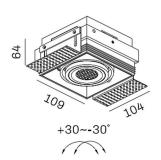


TRIMLESS/SPOT LIGHT/GIMBLE/RECESSED/BOX

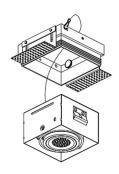
Model: SR-DL3108







Cutout: 113x105mm



Feature:

- Single head trimless square grilled downlight
- Low UGR
- Gimble tilt 30 degree

Technical data:

Light source
 LED Power (max)
 System Power (ref.)
 COB or others
 7.2W (200mA, 36V)
 9W (ref. only depends on the ECG)

■ Lumen flux (typ.) 600lm

Colour temperature 2700K, 3000K, 4000K

Colour rendering index Ra≥90MacAdam Step 3

Beam Angle 24D,36D, 45D PMMA Lens

Tiltable Yes
 Ingress protection IP21
 Operation temperature 0-40C
 Protection Class III

LED Lifetime 50,000h L70B10

Finishing White RAL9003/Black RAL9005

Construction Aluminum

Installation
 Trimless, Ceiling Recessed

Dimension 109x104mm/Cutout 113x105mm

LED Driver Remote

Electronic control gear

Other brand is available upon request

*Use IDP multi-power LED Driver can trim down the output power according to actual application.

Light Distribution For 3000K

medium 31.4°

h(m)	E(Ix)	ø(m)
1	1131	ø0.56
2	282.7	ø1.12
3	125.7	ø1.68
4	70.69	ø2.24
5	45.24	ø2.81

^{**}The specification is subject to change without note.**

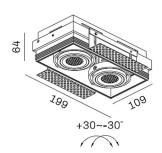


TRIMLESS/SPOT LIGHT/GIMBLE/RECESSED/TWIN HEADS

Model: SR-DL3115









Feature:

- TWIN head trimless square grilled downlight
- Low UGR
- Gimble tilt 30 degree

Technical data:

■ Light source COB or others
■ LED Power (max) 2x7.2W (200mA, 36V)
■ System Power (ref.) 2x9W (ref. only depends on the ECG)

■ Lumen flux (typ.) 2x600lm

Colour temperature 2700K, 3000K, 4000K

Colour rendering index Ra≥90MacAdam Step 3

Beam Angle 24D,36D, 45D PMMA Lens

Tiltable Yes
 Ingress protection IP21
 Operation temperature 0-40C
 Protection Class III

LED Lifetime 50,000h L70B10

Finishing
 White RAL9003/Black RAL9005

Construction Aluminum

Installation
 Trimless, Ceiling Recessed

Dimension 199x109mm/Cutout 201x103mm

LED Driver Remote

Electronic control gear

NON-DIM/Dimmable MP series

1-10V/0-10V/DALI SC series

Other brand is available upon request

*Use IDP multi-power LED Driver can trim down the output power according to actual application.

Light Distribution For 3000K

medium 31°

h(m)	E(lx)	ø(m)
1	2270	ø0.55
2	567.5	ø1.11
3	252.2	ø1.66
4	141.9	ø2.22
5	90.81	ø2.77

^{**}The specification is subject to change without note.**



RETROFIT/TRIMLESS/ANTI-GLARE/TWO LEVELS

Model: RR-DL2248



















Trimless design
Two levels installation

Very low glare design

Feature:

Use location Interior
Class/Light source GU10 (230V, Class II)
GU5.3 (12V, Class III)
LED Module
(250mA/36V, Class III)
I Tiltable No

Major Material Aluminum
 Cut-out 75mm
 Installation Recessed
 Fixture Finishes White/Black
 Baffle Finishes --

Accessories (optional):

Glass Diffuser Honeycomb Louver

RETROFIT/TRIMLESS/ANTI-GLARE/TILTABLE

Model: RR-DL2518







Ø60

_0~25°

360°

Compatible:







Feature:

- Trimless design
- Interchangeable baffle
- Compact design

General data:

Use location Interior

Class/Light source GU10 (230V, Class II)

GU5.3 (12V, Class III) LED Module

(250mA/36V, Class III)

Tiltable No

IP Rating 21

Major Material Aluminum
 Cut-out 65mm
 Installation Recessed
 Fixture Finishes White/Black

Baffle Finishes White/Black/Brushed
 Brass/Bronze

D1833/ D

Accessories (optional):

Glass Diffuser Honeycomb Louver





RETROFIT/TRIMLESS/ANTI-GLARE/TILTABLE

Model: RR-DL3489







Compatible:





Feature:

- Trimless design
- Module design
- Very low glare design

General data:

•	Use location	Interior
•	Class/Light source	GU10 (230V, Class II)
		GU5.3 (12V, Class III)
		LED Module
		(250mA/36V, Class III)
•	Tiltable	No
•	IP Rating	21
•	Major Material	Aluminum
•	Cut-out	75mm
•	Installation	Recessed
•	Fixture Finishes	White/Black
_	Baffle Finishes	White/Black
۸۵	cassories (ontional):	

Accessories (optional):

Honeycomb Louver

RETROFIT/TRIMLESS/ANTI-GLARE/TILTABLE

Model: RR-DL1272





Feature:

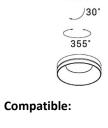
- Trimless design
- Interchangeable baffle
- Compact design

Ge	neral data:	
-	Use location	Interior
•	Class/Light source	GU10 (230V, Class II)
		GU5.3 (12V, Class III)
		LED Module
		(250mA/36V, Class III)
•	Tiltable	No
•	IP Rating	21
•	Major Material	Aluminum
•	Cut-out	82mm
•	Installation	Recessed
•	Fixture Finishes	White/Black
•	Baffle Finishes	White/Black/Brushed

Accessories (optional):

Glass Diffuser Honeycomb Louver

Brass/Bronze



Ø78 Ø111








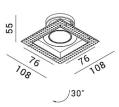


RETROFIT/TRIMLESS/ANTI-GLARE/TILTABLE

Model: SR-DL1271











Compatible:







Feature:

- Trimless design
- Interchangeable baffle
- Compact design


General data:

•	Use location	Interior
•	Class/Light source	GU10 (230V, Class II)
		GU5.3 (12V, Class III)
		LED Module
		(250mA/36V, Class III)
•	Tiltable	No
•	IP Rating	21
•	Major Material	Aluminum
•	Cut-out	82x82mm
•	Installation	Recessed
•	Fixture Finishes	White/Black
•	Baffle Finishes	White/Black/Brushed
		Brass/Bronze

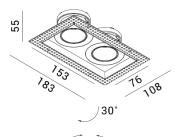
Accessories (optional):

Glass Diffuser Honeycomb Louver

RETROFIT/TRIMLESS/ANTI-GLARE/TILTABLE/TWIN Model: SR-DL1275











Compatible:







Feature:

- Trimless design
- Interchangeable baffle
- Compact design

General data:

:	Use location Class/Light source	Interior GU10 (230V, Class II) GU5.3 (12V, Class III) LED Module (250mA/36V, Class III)
•	Tiltable	No
•	IP Rating	21
•	Major Material	Aluminum
•	Cut-out	160x82mm
•	Installation	Recessed
•	Fixture Finishes	White/Black
•	Baffle Finishes	White/Black/Brushed Brass/Bronze

Accessories (optional):

Glass Diffuser Honeycomb Louver



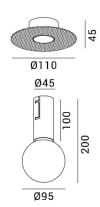


RETROFIT/TRIMLESS/ANTI-GLARE/TWO LEVELS

Model: RR-DL3603







Feature:

- Classic design
- Two levels installation
- E27 base

General data:

Use location Interior

E27 (230V, Class II) Class/Light source

Tiltable No **IP Rating** 21 Major Material Aluminum

Cut-out 55mm Installation Recessed **Fixture Finishes** White/Black

Baffle Finishes

Compatible:



E27





G120





Accessories (optional):

IDP Power Technology Ltd