

















DOWNLIGHTS

SQUARE series is a range of product which has traditional box type design. These products are widely used in commercial and hospitality area.

Your Luminaire craftsman

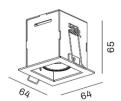


SQUARE/SPOT LIGHT/MINI/BOX/SINGLE/TILTABLE

Model: SR-DL3444







✓ Cutout: 55x55mm✓ 5-25mm

Feature:

- Single head square grilled downlight
- Interchangeable baffle
- Compact design

Technical data:

Light source
 LED Power (max)
 System Power (ref.)
 COB or others
 5.4W (150mA, 36V)
 7W (ref. only depends on the ECG)

Lumen flux (typ.)350lm

Colour temperature 2700K, 3000K, 4000K

Colour rendering index Ra≥90MacAdam Step 3

Beam Angle 15D, 24D, 36D PMMA Lens

Tiltable Yes
 Ingress protection IP21
 Operation temperature 0-40C
 Protection Class III

LED Life time 50,000h L70B10Finishing White/Black

Baffle Finishing
 Plain White/Plain Black/Brushed Brass

Construction Aluminum

Installation Ceiling Recessed, spring type

■ Dimension 64x64mmx65mm(H)/Cutout 55x55mm

LED Driver RemoteTrimless version No

Electronic control gear

Other brand is available upon request

*Use IDP multi-power LED Driver can trim down the output power according to actual application.

Light Distribution For 3000K

spot 24°	medium 36°
	A. Carrier and A. Car

h(m)	E(Ix)	ø(m)	h
1	1021	ø0.18	1
2	255.4	ø0.36	2
3	113.52	ø0.54	3
4	63.84	ø0.72	4
5	40.88	ø0.91	5

h(m)	E(Ix)	ø(m)	
1	587.2	ø0.25	
2	146.84	ø0.51	
3	65.28	ø0.76	
4	36.72	ø1.02	
5	23.48	ø1.27	

^{**}Accessories (optional): Honeycomb louvre

^{**}The specification is subject to change without note.**



SQUARE/SPOT LIGHT/ MINI/BOX/TWIN HEADS/TILTABLE

Model: SR-DL3445



Feature:

- TWIN heads square grilled downlight
- Interchangeable baffle
- Compact design

Technical data:

Light source COB or others
 LED Power (max) 5.4W x 2 (150mA x 2, 36V)

System Power (ref.) 7W x 2 (ref. only depends on the ECG)

■ Lumen flux (typ.) 350lm x 2

Colour temperature 2700K, 3000K, 4000K

Colour rendering index Ra≥90MacAdam Step 3

Beam Angle
 15D, 24D, 36D PMMA Lens

Tiltable Yes
 Ingress protection IP21
 Operation temperature 0-40C
 Protection Class III

LED Life time 50,000h L70B10Finishing White/Black

Baffle Finishing
 Plain White/Plain Black/Brushed Brass

Construction Aluminum

Installation Ceiling Recessed, spring type

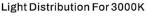
Dimension 103x64mmx65mm(H)/Cutout 94x55mm

LED Driver RemoteTrimless version No

Electronic control gear

Other brand is available upon request

*Use IDP multi-power LED Driver can trim down the output power according to actual application.



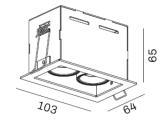
pot 24°	
---------	--

med	ium	36°
1100	IGIII	00

h(m)	E(lx)	ø(m)
1	1532	ø0.27
2	383.1	ø0.54
3	170.2	ø0.81
4	95.76	ø1.09
5	61.32	ø1.36
-		

h(m)	E(Ix)	ø(m)
1	880.8	ø0.38
2	220.2	ø0.76
3	97.92 ø1.	
4	55.08	ø1.53
5	34.84	ø1.91

^{**}Accessories (optional): Honeycomb louvre



✓ Cutout: 94x55mm✓ 5-25mm

^{**}The specification is subject to change without notes.**



SQUARE/SPOT LIGHT/MINI/BOX/TRIPLE HEADS/TILTABLE

Model: SR-DL3446



Feature:

- TRIPLE heads square grilled downlight
- Interchangeable baffle
- Compact design

Technical data:

Light source COB or others

LED Power (max)
 System Power (ref.)
 5.4W x 3 (150mA x 2 , 36V)
 7W x 3 (ref. only depends on the ECG)

Lumen flux (typ.)
 350lm x 3

Colour temperature 2700K, 3000K, 4000K

Colour rendering index Ra≥90MacAdam Step 3

Beam Angle 15D, 24D, 36D PMMA Lens

Tiltable Yes
 Ingress protection IP21
 Operation temperature 0-40C
 Protection Class III

LED Life time50,000h L70B10FinishingWhite/Black

Baffle Finishing
 Plain White/Plain Black/Brushed Brass

Construction Aluminum

Installation Ceiling Recessed, spring typeDimension 142x64mmx65mm(H)/Cutout

133x55mm

LED Driver RemoteTrimless version No

Electronic control gear

NON-DIM/Dimmable INP MP series 1-10V/0-10V/DALI SC series

Other brand is available upon request

*Use IDP multi-power LED Driver can trim down the output power according to actual application.



✓ Cutout: 133x55mm✓ 5-25mm

Light Distribution For 3000K

spot 24°		medium 36°			
h(m)	E(lx)	ø(m)	h(m)	E(I x)	ø(m)
1	2554	ø0.45	1	1468	ø0.64
2	638.6	ø0.91	2	367.1	ø1 . 27
3	283.8	ø1.36	3	163.2	ø1.91
4	159.6	ø1.82	4	91.80	ø2 . 55
5	102.2	ø2.27	5	58.70	ø3.19

^{**}Accessories (optional): Honeycomb louvre

^{**}The specification is subject to change without notes. **

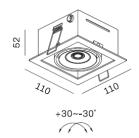


SQUARE/SPOT LIGHT/MEDIUM/BOX/SINGLE/TILTABLE

Model: SR-DL3232







Feature:

- Single head square grilled downlight
- Gimble tilt 30 degree
- Compact design with IP54 rating

Technical data:

Light source COB or others
 LED Power (max) 9W (250mA, 36V)
 System Power (ref.) 11W (ref. only depends on the ECG)

■ Lumen flux (typ.) 650lm

Colour temperature 2700K, 3000K, 4000K

Colour rendering index Ra≥90MacAdam Step 3

Beam Angle
 24D, 36D, 45D PMMA Lens

Tiltable Yes
 Ingress protection IP54
 Operation temperature 0-40C
 Protection Class III

LED Life time 50,000h L70B10
 Finishing White/Black
 Construction Aluminum

Installation Ceiling Recessed, spring type
Dimension 110x110mmx52mm(H)/Cutout

100x100mm

LED Driver Remote

Trimless version
 Yes, please contact us in detail

Electronic control gear

Other brand is available upon request

 $\hbox{*Use IDP multi-power LED Driver can trim down the output power according to actual application.}$

Light Distribution For 2700K

wide 44.1°

h(m)	E(Ix)	ø(m
1	1235	ø0.81
2	308.7	ø1.62
3	137.2	ø2.43
4	77.17	ø3.24
5	49.39	ø4.05

^{**}The specification is subject to change without notes.**

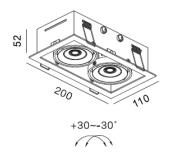


SQUARE/SPOT LIGHT/MEDIUM/BOX/TWIN HEADS/TILTABLE

Model: SR-DL3233







✓ Cutout: 190x100mm✓ 5-25mm

Feature:

- TWIN head square grilled downlight
- Gimble tilt 30 degree
- Compact design with IP54

Technical data:

Light source COB or others

LED Power (max)
 System Power (ref.)
 9W x 2 (250mA x 2, 36V)
 11W x 2 (ref. only depends on the ECG)

■ Lumen flux (typ.) 1200lm

Colour temperature 2700K, 3000K, 4000K

Colour rendering index Ra≥90MacAdam Step 3

Beam Angle
 24D, 36D, 45D PMMA Lens

Tiltable Yes
 Ingress protection IP54
 Operation temperature 0-40C
 Protection Class III

LED Life time 50,000h L70B10
 Finishing White/Black
 Construction Aluminum

Installation Ceiling Recessed, spring type
Dimension 200x110mmx52mm(H)/Cutout

190x110mm

LED Driver Remote

Trimless version
 Yes, Please contact us in detail

Electronic control gear

1-10V/0-10V/DALI SC series

Other brand is available upon request

Light Distribution For 2700K wide 43°

h(m)	E(lx)	ø(m)
1	2517	ø0.78
2	629.2	ø1.57
3	279.6	ø2.36
4	157.3	ø3.15
5	100.7	ø3.94

^{**}The specification is subject to change without notes.**

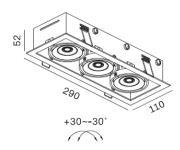


SQUARE/SPOT LIGHT/MEDIUM/BOX/TRIPLE HEADS/TILTABLE

Model: SR-DL3350







Feature:

- TRIPLE head square grilled downlight
- Gimble tilt 30 degree
- Compact design with IP54

Technical data:

Light source COB or others

LED Power (max) 9W x 3 (250mA x 2, 36V)
 System Power (ref.) 11W x 3 (ref. only depends on the ECG)

Lumen flux (typ.)1200lm

Colour temperature 2700K, 3000K, 4000K

Colour rendering index Ra≥90MacAdam Step 3

Beam Angle 24D, 36D, 45D PMMA Lens

Tiltable Yes
 Ingress protection IP54
 Operation temperature 0-40C
 Protection Class III

LED Life time 50,000h L70B10
 Finishing White/Black
 Construction Aluminum

Installation Ceiling Recessed, spring typeDimension 280x110mmx52mm(H)/Cutout

280x100mm

LED Driver RemoteTrimless version No

Electronic control gear

Other brand is available upon request

 $\hbox{*Use IDP multi-power LED Driver can trim down the output power according to actual application.}$

medium 36°

Light Distribution For 3000K

spot 24°

E(lx) E(lx) ø(m) h(m) ø(m) h(m) 7878 ø0.46 4358 ø0.64 1969 ø0.91 1089 ø1,29 875.3 ø1.36 484.2 ø1.93 ø1.82 272.4 492.4 ø2**.**58 315.1 ø2.27 174.3 ø3.22

^{**}The specification is subject to change without notes.**



SQUARE/SPOT LIGHT/JUMBO/BOX/SINGLE/TILTABLE

Model: SR-DL3360







Cutout: 122x122mm

∞ 5-25mm

Feature:

- Single head square grilled downlight
- Gimble tilt 25 degree
- Reflector type

Technical data:

Light source COB or others
 LED Power (max) 18W (500mA, 36V)
 System Power (ref.) 21W (ref. only depends on the ECG)

Lumen flux (typ.)1850lm

Colour temperature 2700K, 3000K, 4000K

Colour rendering index Ra≥90MacAdam Step 3

Beam Angle 15D, 24D, 36D Reflector

Tiltable Yes
 Ingress protection IP21
 Operation temperature 0-40C
 Protection Class III

LED Life time 50,000h L70B10
 Finishing White/Black
 Construction Aluminum

Installation Ceiling Recessed, spring typeDimension 131x131mmx72mm(H)/Cutout

122x122mm

LED Driver RemoteTrimless version No

Electronic control gear

Other brand is available upon request

 * Use IDP multi-power LED Driver can trim down the output power according to actual application.

^{**}Accessories (optional): Honeycomb, diffuser**

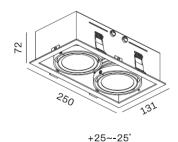
^{**}The specification is subject to change without note.**



SQUARE/SPOT LIGHT/JUMBO/BOX/TWIN HEADS/TILTABLE

Model: SR-DL3259





Feature:

- TWIN heads square grilled downlight
- Gimble tilt 25 degree
- Reflector type

Technical data:

Light source COB or others

LED Power (max) 18W x 2 (500mA x 2, 36V)
 System Power (ref.) 21W x 2 (ref. only depends on the ECG)

Lumen flux (typ.)3700lm

Colour temperature 2700K, 3000K, 4000K

Colour rendering index Ra≥90MacAdam Step 3

Beam Angle 15D, 24D, 36D Reflector

Tiltable Yes
 Ingress protection IP21
 Operation temperature 0-40C
 Protection Class III

LED Life time 50,000h L70B10
 Finishing White/Black
 Construction Aluminum

Installation Ceiling Recessed, spring typeDimension 250x131mmx72mm(H)/Cutout

240x122mm

LED Driver RemoteTrimless version No

Electronic control gear

Other brand is available upon request

 * Use IDP multi-power LED Driver can trim down the output power according to actual application.

^{**}Accessories (optional): Honeycomb, diffuser**

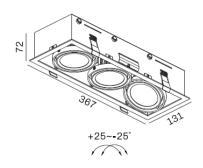
^{**}The specification is subject to change without note.**



SQUARE/SPOT LIGHT/JUMBO/BOX/TRIPLE HEADS/TILTABLE

Model: SR-DL3643





Cutout: 356x122mm

<u></u> 5-25mm

Feature:

- TRIPLE heads square grilled downlight
- Gimble tilt 25 degree
- Reflector type

Technical data:

Light source COB or others

LED Power (max) 18W x 3 (500mA x 3, 36V)
 System Power (ref.) 21W x 3 (ref. only depends on the ECG)

Lumen flux (typ.) 3700lm

Colour temperature 2700K, 3000K, 4000K

Colour rendering index Ra≥90MacAdam Step 3

■ Beam Angle 15D, 24D, 36D Reflector

Tiltable Yes
 Ingress protection IP21
 Operation temperature 0-40C
 Protection Class III

LED Life time 50,000h L70B10
 Finishing White/Black
 Construction Aluminum

Installation Ceiling Recessed, spring typeDimension 367x131mmx72mm(H)/Cutout

356x122mm

LED Driver RemoteTrimless veriosn No

Electronic control gear

Other brand is available upon request

*Use IDP multi-power LED Driver can trim down the output power according to actual application.

^{**}Accessories (optional): Honeycomb, diffuser**

^{**}The specification is subject to change without note.**