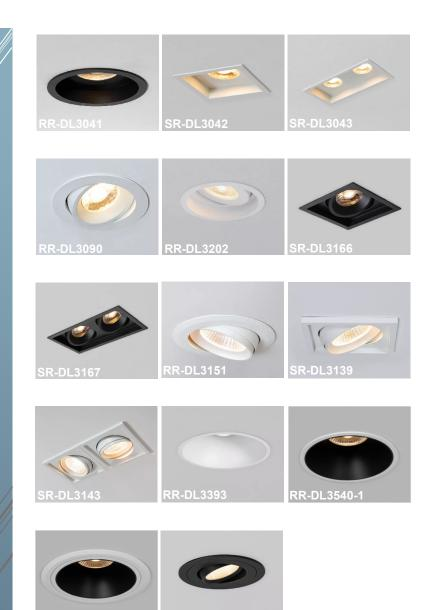
CATALOGUE

**VER. 01** 



# **DOWNLIGHTS**

RR-DL3541-1

**SIMPLE** series is a range of product which has simple design with effective lighting solution. You can install the lighting fixture in anywhere which you want to create the inspiring workplace.

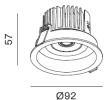


IDP Power Technology Ltd www.idppowertech.com email: idppowertech@gmail.com

### SIMPLE/SPOT LIGHT/FIXED Model: RR-DL3041







#### Feature:

- Compact size
- Step in design
- IP54

#### Technical data:

	Light source	COB or others
-	•	
•	LED Power (max)	9W (250mA, 36V)
•	System Power (ref.)	11W (ref. only depends on the ECG)
•	Lumen flux (typ.)	650lm
•	Colour temperature	2700K, 3000K, 4000K
•	Colour rendering index	Ra≥90
•	MacAdam Step	3
•	Beam Angle	24D, 36D, 45D PMMA Lens
•	Tiltable	Yes
•	Ingress protection	IP54
•	Operation temperature	0-40C
•	Protection Class	III
•	LED Life time	50,000h L70B10
•	Finishing	White/Black
•	Construction	Aluminum
•	Installation	Ceiling Recessed, Spring type
•	Dimension	92mm(OD)x57mm(H)/Cutout 83mm
•	LED Driver	Remote
•	Trimless version	No
Ele	ectronic control gear	
NO	N-DIM/Dimmable	<b>DP</b> MP series
1-1	0V/0-10V/DALI	SC series
		Other brand is available upon request

\*Use IDP multi-power LED Driver can trim down the output power according to actual application.

medium 36°			wide 4	7°	
h(m)	E(lx)	ø(m)	h(m)	E(Ix)	ø(m)
1	1218	ø0.65	1	1399	ø0.86
2	304.6	ø1.30	2	349.7	ø1.73
3	135.4	ø1.95	3	155.4	ø2.60
4	76.15	ø2.60	4	78.44	ø3.47
5	48.74	ø3.25	5	55.96	ø4.34





### SIMPLE/SPOT LIGHT/SQUARE/FIXED Model: SR-DL3042



#### Feature:

- Compact size
- Step in design
- Square Trim

#### Technical data:

•	Light source	COB or others	
•	LED Power (max)	9W (250mA, 36V)	
•	System Power (ref.)	11W (ref. only depends on the ECG)	
•	Lumen flux (typ.)	650lm	
•	Colour temperature	2700K, 3000K, 4000K	
•	Colour rendering index	Ra≥90	
•	MacAdam Step	3	
•	Beam Angle	24D, 36D, 45D PMMA Lens	
•	Tiltable	No	
•	Ingress protection	IP54	
•	Operation temperature	0-40C	
•	Protection Class	III	
•	LED Life time	50,000h L70B10	
•	Finishing	White/Black	
•	Construction	Aluminum	
•	Installation	Ceiling Recessed, Spring type	
•	Dimension	91x91mm/Cutout 85x85mm	
•	LED Driver	Remote	
	Trimless version	No	
Ele	ectronic control gear		
NC	N-DIM/Dimmable	INP MP series	
1-1	.0V/0-10V/DALI	BP SC series	

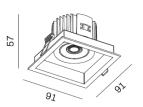
Other brand is available upon request

 $\ensuremath{^*\text{Use}}$  IDP multi-power LED Driver can trim down the output power according to actual application.

Light Distribution For 3000K						
mediu	m 36°		wide 47°			
h(m)	E(lx)	ø(m)	h(m)	E(Ix)	ø(m)	
1	1218	ø0.65	1	1399	ø0.86	
2	304.6	ø1.30	2	349.7	ø1.73	
3	135.4	ø1.95	3	155.4	ø2.60	
4	76.15	ø2.60	4	78.44	ø3.47	
5	48.74	ø3.25	5	55.96	ø4.34	

\*\*The specification is subject to change without note.\*\*





✓ Cutout: 85x85mm
✓ 5-25mm



### SIMPLE/SPOT LIGHT/TWIN HEADS/FIXED Model: SR-DL0043



#### Feature:

- Compact size
- Step in design
- Twin Head

#### Technical data:

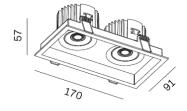
•	Light source	COB or others
•	LED Power (max)	9W x 2 (250mAx2 , 36V)
•	System Power (ref.)	$11W\ x\ 2$ (ref. only depends on the ECG)
•	Lumen flux (typ.)	1300lm
•	Colour temperature	2700K, 3000K, 4000K
•	Colour rendering index	Ra≥90
•	MacAdam Step	3
•	Beam Angle	24D, 36D, 45D PMMA Lens
•	Tiltable	No
•	Ingress protection	IP54
•	Operation temperature	0-40C
•	Protection Class	III
•	LED Life time	50,000h L70B10
•	Finishing	White/Black
•	Construction	Aluminum
•	Installation	Ceiling Recessed, Spring type
•	Dimension	170x91mm x 57mm(H)/Cutout
		160x85mm
•	LED Driver	Remote
•	Trimless version	No
Ele	ctronic control gear	
NO	N-DIM/Dimmable	INP MP series
1-1	0V/0-10V/DALI	<b>INP</b> SC series

Other brand is available upon request

 $\ensuremath{^*\text{Use}}$  IDP multi-power LED Driver can trim down the output power according to actual application.

Light D	istributio	n For 300	00K		
mediu	m 20°		wide 3	6°	
h(m)	E(lx)	ø(m)	h(m)	E(Ix)	ø(m)
1	2906	ø0.63	1	1892	ø0.95
2	726.6	ø1.28	2	427.9	ø1.90
3	322.9	ø1.93	3	210.2	ø2.86
4	181.6	ø2.57	4	118.2	ø3.81
5	116.3	ø3.22	5	75.60	ø4.76

\*\*The specification is subject to change without note.\*\*



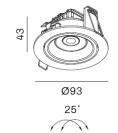
I Cutout: 160x85mm ∞∞± 5-25mm



### SIMPLE/SPOT LIGHT/GIMBLE Model: RR-DL3090







→ Cutout: 83mm
 ∞ <sup>±</sup> 5-25mm

#### Feature:

- Compact size
- Gimble tilt 25 degree
- Low UGR

#### Technical data:

•	Light source	COB or others
•	LED Power (max)	7.2W (200mA, 36V)
•	System Power (ref.)	$9 {\sf W}$ (ref. only depends on the ECG)
•	Lumen flux (typ.)	600lm
•	Colour temperature	2700K, 3000K, 4000K
•	Colour rendering index	Ra≥90
•	MacAdam Step	3
•	Beam Angle	24D, 36D, 45D PMMA Lens
•	Tiltable	Yes
•	Ingress protection	IP21
•	Operation temperature	0-40C
•	Protection Class	III
•	LED Life time	50,000h L70B10
•	Finishing	White/Black
•	Construction	Aluminum
•	Installation	Ceiling Recessed, Spring type
•	Dimension	93mm(OD)x43mm(H)/Cutout 83mm
•	LED Driver	Remote
•	Trimless version	Yes, please contact us in detail
Ele	ectronic control gear	
NO	N-DIM/Dimmable	IDP MP series
1-1	0V/0-10V/DALI	INP SC series
		Other brand is available upon request
***		

\*Use IDP multi-power LED Driver can trim down the output power according to actual application.

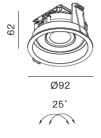
wide 46°					
h(m)	E(lx)	ø(m)			
1	971.4	ø0.85			
2	242.8	ø1.70			
3	107.9	ø2.55			
4	60.71	ø3.40			
5	38.85	ø4.25			



### SIMPLE/SPOT LIGHT/GIMBLE/ANTI-GLARE Model: RR-DL3202







General Cutout: 83mm
 Image: angle angle

#### Feature:

- Compact size
- Gimble tilt 25 degree
- Low UGR

#### Technical data:

•	Light source	COB or others
•	LED Power (max)	7.2W (200mA, 36V)
•	System Power (ref.)	9 W (ref. only depends on the ECG)
•	Lumen flux (typ.)	600lm
•	Colour temperature	2700K, 3000K, 4000K
•	Colour rendering index	Ra≥90
•	MacAdam Step	3
•	Beam Angle	24D, 36D, 45D PMMA Lens
•	Tiltable	Yes
•	Ingress protection	IP21
•	Operation temperature	0-40C
•	Protection Class	III
•	LED Life time	50,000h L70B10
•	Finishing	White/Black
•	Construction	Aluminum
•	Installation	Ceiling Recessed, Spring type
•	Dimension	92mm(OD)x62mm(H)/Cutout 83mm
•	LED Driver	Remote
•	Trimless version	No
Ele	ectronic control gear	
NC	N-DIM/Dimmable	<b>DP</b> MP series
1-1	.0V/0-10V/DALI	SC series

Other brand is available upon request

\*Use IDP multi-power LED Driver can trim down the output power according to actual application.

Light Distribution For 2700K wide 46°

h(m)	E(lx)	ø(m)
1	971.4	ø0.85
2	242.8	ø1.70
3	107.9	ø2.55
4	60.71	ø3.40
5	38.85	ø4.25

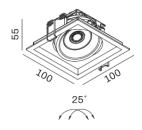




### SIMPLE/SPOT LIGHT/SQUARE/GIMBLE Model: RR-DL3166







Cutout: 90x90mm

∞ 5-25mm

#### Feature:

- Compact size with step in design
- Gimble tilt 25 degree
- Low UGR

#### **Technical data:**

•	Light source	COB or others				
•	LED Power (max)	7.2W (200mA, 36V)				
•	System Power (ref.)	9 W (ref. only depends on the ECG)				
•	Lumen flux (typ.)	600lm				
•	Colour temperature	2700К, 3000К, 4000К				
•	Colour rendering index	Ra≥90				
•	MacAdam Step	3				
•	Beam Angle	24D, 36D, 45D PMMA Lens				
•	Tiltable	Yes				
•	Ingress protection	IP21				
•	Operation temperature	0-40C				
•	Protection Class	III				
•	LED Life time	50,000h L70B10				
•	Finishing	White/Black				
•	Construction	Aluminum				
•	Installation	Ceiling Recessed, Spring type				
•	Dimension	100x100mmx55mm(H)/Cutout				
		90x90mm				
•	LED Driver	Remote				
•	Trimless version	Yes, Please contact us in detail				
Ele	ctronic control gear					
NO	N-DIM/Dimmable	<b>DP</b> MP series				
1-10V/0-10V/DALI		INP SC series				
		Other brand is available upon request				
	Light Distribution For 300	ок				
	medium 36°	wide 44°				
	h(m) E(lx) ø(m)	h(m) E(lx) ø(m)				
	h(m) E(lx) ø(m) 1 955.6 ø0.81	h(m) E(lx) Ø(m) 1 738.7 Ø0.83				

		-()	2()		-()	2()
	1	955.6	ø0.81	1	738.7	ø0.83
	2	238.9	ø1.62	2	184.7	ø1.67
	3	106.2	ø2.43	3	82.08	ø2.51
	4	59.73	ø3.24	4	46.17	ø3.34
	5	38.23	ø4.06	5	29.55	ø4.17
**Th						





### SIMPLE/SPOT LIGHT/SQUARE/TWIN HEADS/GIMBLE Model: RR-DL3167



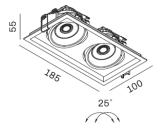
#### Feature:

- Twin heads design
- Gimble tilt 25 degree
- Low UGR

#### Technical data:

_		600 H
•	Light source	COB or others
•	LED Power (max)	7.2W x 2 (200mA x 2, 36V)
•	System Power (ref.)	$9Wx \ 2$ (ref. only depends on the ECG)
•	Lumen flux (typ.)	1200lm
•	Colour temperature	2700K, 3000K, 4000K
•	Colour rendering index	Ra≥90
•	MacAdam Step	3
•	Beam Angle	24D, 36D, 45D PMMA Lens
•	Tiltable	Yes
•	Ingress protection	IP21
•	Operation temperature	0-40C
•	Protection Class	III
•	LED Life time	50,000h L70B10
•	Finishing	White/Black
•	Construction	Aluminum
•	Installation	Ceiling Recessed, Spring type
•	Dimension	185x100mmx55mm(H)/Cutout
		175x90mm
•	LED Driver	Remote
•	Trimless version	Yes, please contact us in detail
Ele	ectronic control gear	
NO	N-DIM/Dimmable	IDP MP series
1-1	.0V/0-10V/DALI	IDP SC series
		Other brand is available upon request

\*Use IDP multi-power LED Driver can trim down the output power according to actual application.



Cutout: 175x90mm
 5-25mm

Light D wide 4		n For 2700K
h(m)	E(lx)	ø(m)
1	1749	ø0.83
2	437.4	ø1.67
3	194.4	ø2.51
4	109.3	ø3.35
5	69.98	ø4.19

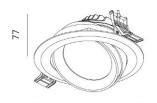


### SIMPLE/SPOT LIGHT/TILTABLE Model: RR-DL3151











→ 155mm
→ 30°
→

355°

#### Feature:

- LED power up to 25W.
- Tiltable
- Low UGR

#### Technical data:

•	Light source	COB or others
•	LED Power (max)	25.2W (700mA, 36V)
•	System Power (ref.)	30W (ref. only depends on the ECG)
•	Lumen flux (typ.)	2500lm
•	Colour temperature	2700К, 3000К, 4000К
•	Colour rendering index	Ra≥90
•	MacAdam Step	3
•	Beam Angle	24D, 38D Reflector
•	Tiltable	Yes
•	Ingress protection	IP54
•	Operation temperature	0-40C
•	Protection Class	III
•	LED Life time	50,000h L70B10
•	Finishing	White/Black
•	Construction	Aluminum
•	Installation	Ceiling Recessed, Spring type
•	Dimension	168mm(OD)x77mm(H)/Cutout 155mm
•	LED Driver	Remote
•	Trimless version	No
Ele	ectronic control gear	
NO	N-DIM/Dimmable	<b>DP</b> MP series
1-1	0V/0-10V/DALI	<b>INP</b> SC series
		Other brand is available upon request

\*Use IDP multi-power LED Driver can trim down the output power according to actual application.

Ø3.28

LIGHT DIST medium 36°	RIBUTION f	or 3000K
h(m)	E(Ix)	Ø(m)
1	4420	Ø0.65
2	1105	Ø1.31
3	491.1	Ø1.96
4	276.2	Ø2.62

176.8

5

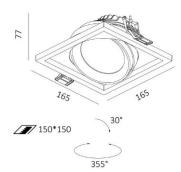


### SIMPLE/SPOT LIGHT/SQUARE/TILTABLE Model: SR-DL3139









#### Feature:

- LED power up to 25W.
- Tiltable with Square shape
- Low UGR

#### Technical data:

•	Light source	COB or others
•	LED Power (max)	25.2W (700mA, 36V)
•	System Power (ref.)	30W (ref. only depends on the ECG)
•	Lumen flux (typ.)	2500lm
•	Colour temperature	2700К, 3000К, 4000К
•	Colour rendering index	Ra≥90
•	MacAdam Step	3
•	Beam Angle	24D, 38D Reflector
•	Tiltable	Yes
•	Ingress protection	IP54
•	Operation temperature	0-40C
•	Protection Class	III
•	LED Life time	50,000h L70B10
•	Finishing	White/Black
•	Construction	Aluminum
•	Installation	Ceiling Recessed, Spring type
•	Dimension	165x165mmx77mm(H)/Cutout
		150x150mm
•	LED Driver	Remote
•	Trimless version	No
Ele	ectronic control gear	
NO	N-DIM/Dimmable	IDP MP series
1-1	.0V/0-10V/DALI	IDP SC series

Other brand is available upon request

 $\ensuremath{^*\text{Use}}$  IDP multi-power LED Driver can trim down the output power according to actual application.

medium 36°		
h(m)	E(Ix)	Ø(m)
1	4420	Ø0.65
2	1105	Ø1.31
3	491.1	Ø1.96
4	276.2	Ø2.62
5	176.8	Ø3.28

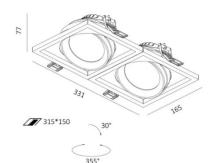


### SIMPLE/SPOT LIGHT/SQUARE/TWIN HEADS/TILTABLE Model: SR-DL3143









#### Feature:

- LED power up to 50W.
- Tiltable with twin heads
- Low UGR

#### **Technical data:**

-		COD	
•	Light source		or others
•	LED Power (max)	25.2	Vx 2 (700mAx2, 36V)
•	System Power (ref.)	30W>	$\kappa 2$ (ref. only depends on the ECG)
•	Lumen flux (typ.)	5000	lm
•	Colour temperature	2700	к, 3000к, 4000к
•	Colour rendering index	Ra≥9	0
•	MacAdam Step	3	
•	Beam Angle	24D,	38D Reflector
•	Tiltable	Yes	
•	Ingress protection	IP54	
•	Operation temperature	0-400	
•	Protection Class	III	
•	LED Life time	50,00	00h L70B10
•	Finishing	White	e/Black
•	Construction	Alum	inum
•	Installation	Ceilin	g Recessed, Spring type
•	Dimension	331x2	165mmx77mm(H)/Cutout
		315x3	150mm
•	LED Driver	Remo	ote
	Trimless version	No	
Ele	ectronic control gear		
NO	N-DIM/Dimmable	<b>₽</b> ₽	MP series
1-1	0V/0-10V/DALI	"DP	SC series

Other brand is available upon request

 $\ensuremath{^*\text{Use}}$  IDP multi-power LED Driver can trim down the output power according to actual application.

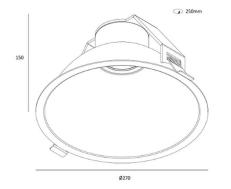
LIGHT DIST medium 36°		or seech
h(m)	E(Ix)	Ø(m)
1	5514	Ø0.79
2	1879	Ø1.72
3	706	Ø2.58
4	315	Ø3.39
5	182	Ø4.28



### SIMPLE/SPOT LIGHT/FIXED/COMMERICAL Model: RR-DL3933







#### Feature:

- Deep recessed 10 inch downlight .
- Simple design
- Light weight

#### Technical data:

•	Light source	COB or others
•	LED Power (max)	21.6W (600mA, 36V)
•	System Power (ref.)	25W (ref. only depends on the ECG)
•	Lumen flux (typ.)	2000lm
•	Colour temperature	2700K, 3000K, 4000K
•	Colour rendering index	Ra≥90
•	MacAdam Step	3
•	Beam Angle	24D, 36D, 60D PMMA Lens
•	Tiltable	No
•	Ingress protection	IP21
•	Operation temperature	0-40C
•	Protection Class	111
•	LED Life time	50,000h L70B10
•	Finishing	White/Black
•	Construction	Aluminum
•	Installation	Ceiling Recessed, Spring type
•	Dimension	270mm(OD)x 150mm(H)/Cutout 250mm
•	LED Driver	Remote
•	Trimless version	No
Ele	ctronic control gear	
NO	N-DIM/Dimmable	<b>DP</b> MP series
1-1	0V/0-10V/DALI	SC series
		Other brand is available upon request

\*Use IDP multi-power LED Driver can trim down the output power according to actual application.

LIGHT DIS medium 3	STRIBUTION F	or 3000K
h(m)	E(lx)	Ø(m)
1	2240.2	Ø0.72
2	568.3	Ø1.44
3	249.36	Ø2.17
4	89.58	Ø3.62
5	62.33	Ø4.34



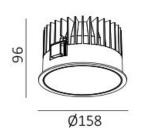
# SIMPLE/SPOT LIGHT/FIXED/COMMERICAL

### Model: RR-DL3540-1

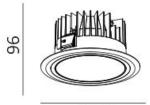




→145mm



🕞 150-190mm



Ø198

Ø198

#### Feature:

- Deep recessed downlight
- Simple design with 6" and 8" trim ring.
- Screw mount with IP54 rating

#### Technical data:

•	Light source	COB or others
•	LED Power (max)	18W (500mA, 36V)
•	System Power (ref.)	21W (ref. only depends on the ECG)
•	Lumen flux (typ.)	1700lm
•	Colour temperature	2700К, 3000К, 4000К
•	Colour rendering index	Ra≥90
•	MacAdam Step	3
•	Beam Angle	15D, 24D, 36D, 60D PMMA Lens
•	Tiltable	No
•	Ingress protection	IP54
•	Operation temperature	0-40C
•	Protection Class	III
•	LED Life time	50,000h L70B10
•	Finishing	White/Black
•	Buffle Finishing	White/Black
•	Construction	Aluminum
•	Installation	Ceiling Recessed, Screw mount
•	Dimension	158mm(OD)x96mm(H)/Cutout 145mm
		198mm(OD)x96mm(H)/Cutout 150-
		190mm
•	LED Driver	Remote
•	Trimless version	No
Ele	ectronic control gear	
NO	N-DIM/Dimmable	INP MP series
1-1	0V/0-10V/DALI	IND SC series

 1-10V/0-10V/DALI
 INP SC series

 Other brand is available upon request

 $\ensuremath{^*\text{Use}}$  IDP multi-power LED Driver can trim down the output power according to actual application.

.IGHT DIS vide 57°	STRIBUTION for 3000K	
vide 57	A	
h(m)	E(lx)	Ø(m)
1	2090	Ø1.08
2	522.5	Ø2.17
3	232.2	Ø3.27
4	130.6	Ø4.36
5	83.60	Ø5.45



## SIMPLE/SPOT LIGHT/FIXED/COMMERICAL

### Model: RR-DL3541-1



🗩 165mm

Ø180

🕞 165-210mm

Ø220

109

109

#### Feature:

- Deep recessed downlight
- Simple design with 8" and 10" trim ring.
- Screw mount with IP54 rating

#### **Technical data:**

•	Light source	COB	or others	
•	LED Power (max)	25.2\	N (700mA, 36V)	
•	System Power (ref.)	30W	(ref. only depends on the ECG)	
•	Lumen flux (typ.)	2250	lm	
•	Colour temperature	2700	к, 3000к, 4000к	
•	Colour rendering index	Ra≥9	0	
•	MacAdam Step	3		
•	Beam Angle	15D,	24D, 36D, 60D PMMA Lens	
•	Tiltale	No		
•	Ingress protection	IP54		
•	Operation temperature	0-400	2	
•	Protection Class	III		
•	LED Life time	50,00	00h L70B10	
•	Finishing	Whit	e/Black	
•	Buffle Finishing	Whit	e/Black	
•	Construction	Alum	inum	
•	Installation	Ceilir	g Recessed, Screw mount	
•	Dimension	180n	nm(OD)x109mm(H)/Cutout 165mm	
		220n	nm(OD)x109mm(H)/Cutout 165-220mm	
•	LED Driver	Remo	ote	
•	Trimless version	No		
Electronic control gear				
NON-DIM/Dimmable		¦]]DP	MP series	
1-10V/0-10V/DALI		₽DP	SC series	
		Othe	r brand is available upon request	

 $\ensuremath{^*\text{Use IDP}}$  multi-power LED Driver can trim down the output power according to actual application.

LIGHT DISTRIBUTION for 3000K wide 57° h(m) E(Ix) Ø(m) 1 2717 Ø1.08 2 679.3 Ø2.16 3 304.9 Ø3.24 4 169.8 Ø4.32

108.7

**\*\***The specification is subject to change without note.**\***\*

Ø5.40



5

-

Ø220

### SIMPLE/SPOT LIGHT/TILTABLE/COMMERICAL Model: RR-DL3380











#### Feature:

- Front Removable
- Compact design with 18W LED Power
- Tiltable

#### Technical data:

	60D II				
<ul> <li>Light source</li> </ul>	COB or others				
<ul> <li>LED Power (max)</li> </ul>	18W (500mA, 36V)				
<ul> <li>System Power (ref.)</li> </ul>	21W (ref. only depends on the ECG)				
<ul> <li>Lumen flux (typ.)</li> </ul>	1450lm				
<ul> <li>Colour temperature</li> </ul>	2700К, 3000К, 4000К				
<ul> <li>Colour rendering index</li> </ul>	Ra≥90				
<ul> <li>MacAdam Step</li> </ul>	3				
<ul> <li>Beam Angle</li> </ul>	17D, 24D, 36D Reflector				
<ul> <li>Tiltable</li> </ul>	Yes				
<ul> <li>Ingress protection</li> </ul>	IP54				
<ul> <li>Operation temperature</li> </ul>	0-40C				
<ul> <li>Protection Class</li> </ul>	III				
<ul> <li>LED Life time</li> </ul>	50,000h L70B10				
<ul> <li>Finishing</li> </ul>	White/Black				
<ul> <li>Construction</li> </ul>	Aluminum				
<ul> <li>Installation</li> </ul>	Ceiling Recessed, Spring type				
<ul> <li>Dimension</li> </ul>	95mm(OD)x86mm(H)/Cutout 85mm				
<ul> <li>LED Driver</li> </ul>	Remote				
<ul> <li>Trimless version</li> </ul>	No				
Electronic control gear					
NON-DIM/Dimmable	INP MP series				
1-10V/0-10V/DALI	IDP SC series				

Other brand is available upon request

LIGHT DISTRIBUTION for 2700K wide 24.1°

h(m)	E(lx)	Ø(m)
1	7369	Ø0.43
2	1842	Ø0.85
3	818.8	Ø1.27
4	460.6	Ø1.70
5	294.8	Ø2.12

\*\*Accessary (optional): Honeycomb, Diffuser\*\*

